NEPAL Earthquake: Humanitarian Snapshot (as of 07 July 2015)

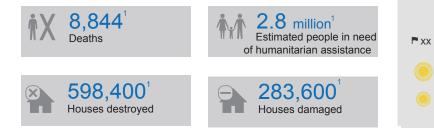
Palpa



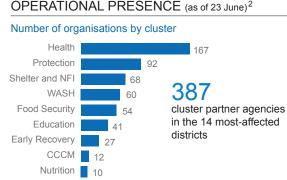
Two months after the first of the two devastating earthguakes hit Nepal, some 2.8 million of the people affected still require vital humanitarian assistance. With nearly 600,000 houses destroyed and another 280,000 damaged by the guakes, hundreds of thousands of people continue to remain in makeshift shelters.

Aid agencies estimate that more than 1 million people continue to require food assistance to meet their daily dietary requirements, while 500,000 people need continued support to protect and restore their livelihoods. More than 900,000 people depend on sustained provision of water and sanitation, including 2,000 communities relying on water filtration kits provided by humanitarian partners.

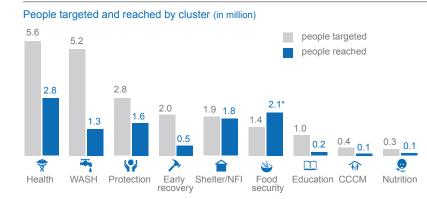
Access to safe temporary learning spaces is still required for some 370,000 children. Provision of relief depends now even more on the logistical support with the monsoon season having started.



OPERATIONAL PRESENCE (as of 23 June)²



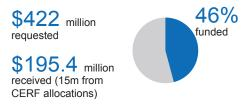
ACHIEVEMENTS VS TARGETS²



% Houses destroyed ¹ (based on total houses destroyed and damaged) Manang CHINA 40% - 50% 51% - 60% 61% - 70% 71% - 80% Kaski 81% - 100% Lamjung **89 5**8 Tanahu Sindhupalchok **P** 92 **151** Kathmandu Dolakha Solukhumbu Bhaktapur Nawalparasi **6**5 Chitawan Lalitpur Kabhrepalanchok Makawanpur Ramechhap **3**7 **87 a** 41 Okhaldhunga Sindhuli Parsa **2**9 Bhojpur Khotang Bara Humanitarian Rautahat Sarlahi organisations Dhankuta Udavapu Mahottaı 25 April Epicentre (7.8 magnitude) Dhanusha Siraha 12 May Epicentre INDIA (7.3 magnitude) Saptari

FUNDING STATUS (as of 07 July 2015)³

UN Flash Appeal requested \$422 million to respond to the humanitarian needs. As of 07 July. \$195.4 million including \$15 million from the CERF** has been contributed.



**CERF: UN Central Emergency Response

Map Sources: UNCS, Nepal Survey Department; USGS - Data sources: 1 - MoHA figures as of 28 June 2015; 2 - Cluster briefs; 3 - Financial Tracking System (FTS) as of 07July 2015 - *Food security: additional 548,950 reached by non-current Flash appeal partners (refers to phase 1) The boundaries and names shown and the designations used on this map do not imply official endorsement or acceptance by the United Nations. Map created on 30 June 2015